J.P. Morgan Private Equity Limited ("JPEL")

JPEL Company Summary

June 2014 Quarter End Review

	US\$ Equity Share	Zero Dividend Preference Share 2015	Zero Dividend Preference Share 2017	JPEL Warrants
Net Asset Value ("NAV") per share	US\$ 1.14	77.94p	81.63p	N/A
No. of shares in issue	346.38 mm	67.08 mm	30.41 mm	57.90 mm
Currency of Quotation	US\$	£ Sterling	£ Sterling	US\$
Ticker	JPEL	JPZZ	JPSZ	JPWW
Sedol	B07V0H2	B00DDT8	B5N4JV7	B60XDY5
ISIN	GB00B07V0H27	GG00B00DDT81	GG00B5N4JV75	GG00B60XDY53

All data sourced from JPEL as at 30 June 2014 unless otherwise stated. All performance data shown is net of fees unless stated otherwise.

Company Description

J.P. Morgan Private Equity Limited ("JPEL" or the "Company") is a global private equity fund listed on the London Stock Exchange. JPEL's core strategy is to purchase private equity fund interests in the secondary market.

JPEL pursues the following strategies to seek to meet its investment objectives

- Acquires secondary portfolios of direct investments and significantly invested partnership investments to accelerate NAV development.
- Opportunistically invests in buyout, venture capital, and other special situations funds and investments throughout the world based on attractive transaction values, advantageous market conditions, and compelling risk-adjusted return potential.
- Obtains exposure to individual companies by co-investing alongside private equity sponsors in companies that offer the potential for substantial equity appreciation.
- Diversifies its portfolio by manager, industry, geography, investment stage, and vintage year.
- Actively manages the portfolio by repositioning its investment composition from time to time in order to capitalise on changes in private equity market conditions.

The Company's capital structure consists of three classes of shares: US\$ Equity Shares ("Equity Shares") and two classes of Zero Dividend Preference Shares due 2015 and 2017, respectively (together, the "ZDP Shares").

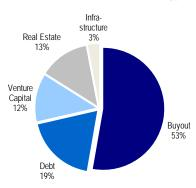
JPEL issued bonus warrants to shareholders on record as of 17 August 2009. The warrants are publicly traded on the London Stock Exchange under the symbol "JPWW."

Objective

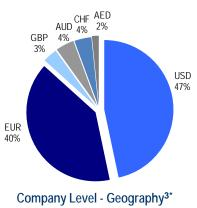
JPEL's core strategy is to purchase private equity fund interests in the secondary market.

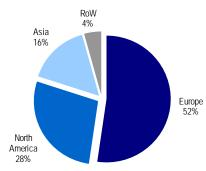
Launched 30 June 2005

Fund Level - Investment Strategy^{1,2*}



Fund Level - Currency Exposure^{1*}





- The diversification chart above use underlying fund-level values.
 Debt includes mezzanine, debt, turnaround and distressed
 - investment strategies.
- 3. The diversification chart above uses underlying company-level values.
- * Charts exclude the Parallel Portfolio which was sold in July 2014.

JPEL Managers' Comments

June 2014 Performance

In the month of June 2014:

- JPEL's NAV per US\$ Equity Share increased to \$1.14 from \$1.13 the prior month and includes the sale price of the Parallel portfolio as described below.
- The share price of JPEL's US\$ Equity Shares increased 0.7% to \$0.77, a 32.5% discount to the unaudited June NAV.
- The NAV per share for the Company's 2015 ZDP Shares increased 0.7% to 77.94p and the 2017 ZDP Shares increased 0.7% to 81.63p.
- The price of JPEL's 2015 ZDP Shares increased 0.7% to 83.88p and the 2017 ZDP Shares increased 0.4% to 95.63p during the month.

Portfolio Activity

Follow-on Investments

During the month of June, JPEL purchased two small secondary interests totaling \$1.2 million in Fibrogen Inc., an Omega Fund portfolio company focused on the discovery, development, and commercialization of therapeutic agents for treatment of fibrosis, anemia, cancer, and other serious unmet medical needs. Fibrogen is one of the largest private biotechnology companies and is JPEL's 9th largest underlying investment as at 30 June 2014.

In early July, JPEL portfolio company Paratek Pharmaceuticals announced that it had signed a merger agreement with NASDAQ listed Transcept Pharmaceuticals. According to the company, the merger will result in a NASDAQ-listed biopharmaceutical company whose lead asset is a Phase-3 ready, oral and intravenous antibiotic drug candidate designed to address the treatment needs of patients with serious community-acquired bacterial infections. As part of this transaction, certain Transcept stockholders and Paratek investors (including JPEL, through its investment in the Omega Funds) will invest approximately \$93 million in the combined organization. JPEL has exposure to Paratek through various investments in the Omega Funds, a leading investor in Paratek and participant in the \$93 million investor syndicate. Paratek is JPEL's 18th largest underlying investment as at 30 June 2014.

Portfolio Company Updates

JPEL's performance during the month is primarily the result of a increase in the value of the Company's investment in Datamars SA. JPEL invested in Datamars in February 2014. Datamars, which is headquartered in Lugano Switzerland, develops, manufactures and markets identification technology (visual and RFID tags, readers, antennas, software and services). Datamars' was marked up 30% as a result of the successful acquisition of a competitor in Q1 2014 and solid performance in the first half of 2014. The gain from Datamars was partially offset by a decrease in JPEL's emerging markets holding and the sale of the Parallel portfolio.

JPEL is the only listed private equity fund focused on the secondary private equity market.

Balance Sheet Information as at 30 June 2014 (\$ in mm)*

Investments at Market Value	\$520.9
Cash & Equivalents	\$27.6
Total Assets	\$548.4
Total Liabilities	(\$22.8)
Net Asset Value (NAV) ²	\$525.6
2015 ZDP NAV	(\$89.4)
2017 ZDP NAV	(\$42.5)
US\$ Equity NAV	\$393.7
Undrawn Credit Facility	\$129.5
Unfunded Commitments	\$57.9
(Private Equity + Cash & Equivalents) / Unfunded Commitments	9.5x

* The Parallel Portfolio was adjusted to reflect the sale price in June 2014. The sale was completed and all proceeds were received in July 2014.

Summary of Portfolio as at 30 June 2014¹

Buyout Funds	35
Special Situations Funds	26
Venture Capital Funds	20
Real Estate Funds	5
Infrastructure Funds	4
Co-Investments	14
Fund of Funds	5

 Fund of Funds includes the Company's investments in Bear Stearns Private Opportunity Ventures, L.P., Private Equity Access Fund II Ltd, and portfolios held through the Macquarie Private Capital Trust. Excludes the Parallel Portfolio funds which were sold in July 2014.

Past performance is not indicative of future performance. Performance returns shown can increase or decrease due to currency fluctuations.

JPEL Managers' Comments

Portfolio Activity (continued)

Liquidity Events

On 4 August 2014, as part of its strategy of active portfolio management, JPEL announced the sale of its interests in Parallel Ventures Limited Partnership and Parallel Private Equity Limited Partnership ("Parallel") for 96.25% of the prevailing net asset value. All proceeds from the sale were received upon closing at the end of July. JPEL's 30 June 2014 NAV of \$1.14 per US\$ Equity Share reflects the sale price. JPEL acquired the Parallel portfolio in an all share transaction in 2011. At the time of acquisition, Parallel was comprised 38 European mid-market buyout co-investments with 2007 and 2008 vintage years. Since the acquisition, Parallel has generated significant cash distributions. JPEL intends to use the \$36.1 million of cash proceeds from the sale to (i) continue to invest in concentrated private equity secondaries and secondary direct opportunities as part of its \$150 million Investment Program announced in January 2014, (ii) repay debt under the Company's revolving credit facility and (iii) opportunistically repurchase US\$ Equity Shares in the open market. The sale will also release JPEL from approximately \$10.6 million in unfunded commitments.

Capital Calls & Distribution Activity

JPEL received distributions of \$5.3 million and capital calls of \$2.8 million during the month of June. The Company received a distribution of \$2.4 million from Guggenheim Aviation Offshore Investment Fund II, L.P. from asset sales. JPEL also received approximately \$1 million from the Macquarie Wholesale Co-Investment fund from proceeds from the IPO of PAS Group in June.

Distributions for Q2 2014 totaled \$44.6 million, approximately 8.4% of 31 March 2014 private equity NAV. JPEL funded \$3.5 million of capital calls during the second quarter.

For the 2014 YTD period, JPEL received \$76.5 million of distributions and funded \$4.7 million of capital calls. Including proceeds from the sale of the Parallel portfolio, JPEL has received over \$112 million of cash during the 2014 year to date period.

Past performance is not indicative of future performance. Performance returns shown can increase or decrease due to currency fluctuations.

Top 20 Fund Investments at 30 June 2014

	rop zo rana invostitionto at oo sano zor	
1.	Life Sciences Holdings SPV I Fund, L.P.	3.7%
2.	Alcentra Euro Mezzanine No1 Fund L.P.	3.3%
3.	Leeds Equity Partners V, L.P.	2.5%
4.	Liberty Partners II, L.P.	2.2%
5.	Omega Fund III, L.P.	2.0%
6.	Almack Mezzanine I Fund L.P.	1.6%
7.	Macquarie European Infrastructure Fund	1.5%
8.	Black Diamond Capital Management	1.4%
9.	GSC European Mezzanine Fund II L.P.	1.4%
10.	Aqua Resources Fund Limited	1.4%
11.	Beacon India Private Equity Fund	1.3%
12.	10th Lane Finance Co., LLC	1.2%
13.	Macquarie Alternative Investment Trust III	1.1%
14.	Leeds Equity Partners IV, L.P.	1.1%
15.	Global Buyout Fund, L.P.	1.1%
16.	AIG MezzVest II L.P.	1.0%
17.	Hutton Collins Capital Partners II LP	1.0%
18.	Guggenheim Aviation Investment Fund II, L.P.	1.0%
19.	Argan Capital Fund	1.0%
20.	Macquarie Wholesale Co-investment Fund	0.9%

Top 20 Company Investments at 30 June 2014

1. Deutsche Annington Immobilien Group	10.3%
2. RCR Industrial S.a.r.I	4.8%
China Media Enterprises Limited	3.8%
4. Identitag Secondary Opportunities S.à r.l.	3.6%
5. Alliant Investor A, LLC	2.8%
6. Fairfield L.P.	2.7%
7. Placid Holdings	2.6%
8. Compre Group	2.3%
9. FibroGen	2.2%
10. Concorde Career Colleges, Inc.	2.0%
11. Gulf Healthcare International LLC	1.8%
12. Diaverum	1.5%
13. Back Bay (Guernsey) Limited	1.2%
14. Egalet A/S	1.2%
15. Nobel Learning Communities, Inc.	1.0%
16. Luxury Optical Holding Co.	1.0%
17.SSK Pertorp	0.9%
18. Paratek Pharmaceutical Inc	0.8%
19. Food Service Project, S.L.	
20.BARBRI, Inc.	

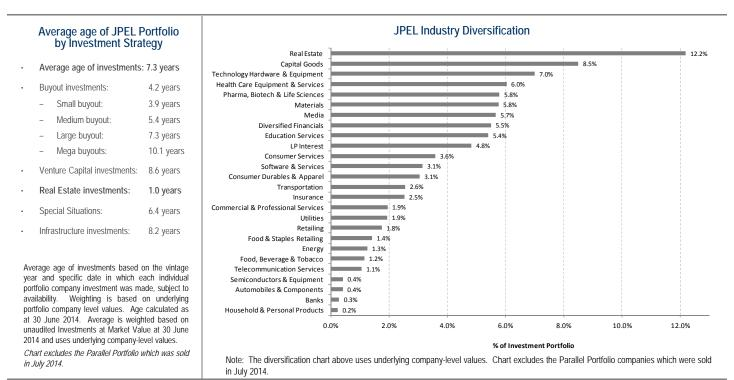
Note: Top 20 Company Investments based on underlying company-level values. Top 20 Fund Investments exclude limited partnerships set up specifically to for co-investment purposes. Excludes the Parallel Portfolio funds and companies which were sold in July 2014.

JPEL's top 20 fund investments and the top 20 company exposures account for 31.9% and 47.9% of the Company's private equity portfolio, respectively.

JPEL Managers' Comments

Portfolio Highlights

JPEL's portfolio is comprised of interests in 90 separate fund interests, 14 co-investments, and five fund of funds that include over 700 companies across 26 industries. The top 20 fund interests account for 31.9% of private equity NAV. The portfolio is weighted towards real estate and healthcare-oriented companies with approximately 12.2% and 11.8% of investment value in these sectors, respectively. In addition, approximately 97% of its buyout portfolio is invested in small to medium sized buyouts, which tend to utilize lower leverage and purchase multiples. JPEL's portfolio is well diversified by vintage year; the average age of the Company's portfolio is 7.3 years. JPEL has continued to emphasize investments in companies with rational debt levels.



Board of Directors

Chairman

Trevor Ash (Guernsey Resident)

Members

Gregory Getschow (US Resident) John Loudon (UK Resident) Christopher Paul Spencer (Guernsey Resident)

All of whom may be contacted through

Carinthia House 9-12 The Grange St Peter Port Guernsey GY1 4BF

Investment Managers

JPEL is a closed-ended investment company that is registered and incorporated under the laws of Guernsey. JPEL is managed by Bear Stearns Asset Management Inc and JPMorgan Asset Management (UK) Limited (collectively, the "Managers"), both wholly-owned subsidiaries of JPMorgan Chase & Co.

JPMorgan Chase & Co. (NYSE: JPM) is a leading financial services firm with assets under management of \$2.1 trillion and operations in more than 60 countries. The firm is a leader in investment banking, financial services for consumers, small business and commercial banking, financial transaction processing, asset management, and private equity.

Further information about JPMorgan Chase & Co. can be found at www.jpmorganchase.com.

J.P. Morgan Private Equity Limited ("JPEL")

JPEL Company Overview

JPEL Contacts

Troy Duncan troy.duncan@jpmorgan.com gregory.getschow@jpmorgan.com

Gregory Getschow

Rosemary DeRise US +1 212 648 2980 rosemary.derise@jpmorgan.com samantha.ladd@jpmorgan.com

Samantha Ladd US +1 212 648 2982

www.jpelonline.com

MANAGERS

Bear Stearns Asset Management Inc. 270 Park Avenue New York, NY 10017 United States

JF International Management Inc. Chater House 8 Connaught Road, Hong Kong

SECRETARY, ADMINISTRATOR AND **REGISTERED OFFICE** Augentius (Guernsey) Limited Carinthia House

9-12 The Grange St Peter Port Guernsey GY1 4BF

AUDITOR

PricewaterhouseCoopers CI LLP Royal Bank Place 1 Glategny Esplanade St Peter Port Guernsey GY1 4ND

SOLICITOR

Herbert Smith LLP Exchange House Primrose Street London EC2A 2HS UK

REGISTRAR

Capita IRG (CI) Limited 1 Le Truchot, 2nd Floor St. Peter Port Guernsey GY1 4AE

Notice to European Investors: For professional clients only. Not for retail use or distribution.

This document is confidential and intended only for the person or entity to which it has been provided. Any reproduction, retransmission, dissemination or other unauthorised use of this document or the information contained herein by any person or entity is strictly prohibited. It is being provided solely for information and discussion purposes and is subject to any updating, completion, modification and amendment without reference or notification to you.

It is a promotional document and as such, is not intended and is not to be taken as an offer or solicitation to buy or sell any security or interest to anyone in any jurisdiction or to acquire any security or interest. Furthermore, nothing in this document constitutes or should be taken as an advice or recommendation to buy or sell any investment and the material should not be relied upon as containing sufficient information to support an investment decision. Any investment decision should be based solely upon the information contained in the product's offering materials. Any forecasts, figures, opinions, views and investment techniques, unless otherwise stated are those of the investment manager/adviser at the time of this document. They are considered to be accurate at the time of writing, but no warranty of accuracy is given and no liability in respect of any error or omission is accepted. They may be subject to change.

Alternative investment strategies, such as those described herein, may not be suitable for certain investors and an investment in such strategies should not constitute a complete investment programme. Any investments should only be made by those who fully understand and are willing to accept and assume the risks involved with alternative investment strategies. Alternative investment strategies often engage in leverage and other investment practices that can be extremely speculative and involve a high degree of risk. Such practices may increase the volatility of performance and the risk of investment loss, including the loss of the entire amount that is invested. Moreover, there can be no assurance that the investment strategy of the product will be achieved. Past performance is not a reliable guide to future performance. We refer you to the product's offering materials for a more complete discussion of the risks relating to an investment in the product. You are urged to read all of the offering materials prior to any application to subscribe into the product. Furthermore you should note that the product may not be authorised or its offering may be restricted in your jurisdiction; it is the responsibility of every person reading this document to satisfy himself as to the full observance of the laws of the relevant jurisdiction. Investment in the product is only permitted in jurisdictions where their securities or interests are permitted to be promoted and/or sold. You are also advised to take all necessary legal, regulatory and tax advice on the consequences of an investment in the product. J.P. Morgan Asset Management is the brand name for the asset management business of JPMorgan Chase & Co. and its affiliates worldwide. You should also take note that information and data from communications with you will be collected, stored and processed by J.P. Morgan Asset Management in accordance with the EMEA Privacy Policy which can be accessed through the following website http://www.jpmorganassetmanagement.lu/ENG/Privacy_Policy

For further information, any questions and for copies of the offering material you can contact your usual J.P. Morgan Asset Management representative.

This document is issued in the UK by JPMorgan Asset Management (UK) Limited and has been approved solely for the purposes of section 21(2)(b) of the FSMA 2000 by JPMorgan Asset Management (UK) Limited which is authorised and regulated in the UK by the Financial Conduct Authority. Registered in England No. 01161446. Registered Address: 25 Bank St, Canary Wharf, London ET4 5JP, England.

Issued to Professional Clients in other EMEA Jurisdictions by JPMorgan Asset Management S.à r.l. (Europe), European Bank & Business Centre, 6 route de Trèves, L-2633 Senningerberg, Grand Duchy of Luxembourg, R.C.S. Luxembourg B27900, corporate capital EUR 10.000.000.

In the United Kingdom, JPEL is categorized as a Non-Mainstream Polled Investment as defined by the Financial Conduct Authority (FCA). The Fund is not available to the general public and may only be promoted in the UK to limited categories of persons pursuant to the exemption to Section 238 of the Financial Services and Markets Act 2000 (FSMA 2000). This information is only directed to persons believed by JPMorgan Asset Management (UK) Limited to be an eligible counterparty or a professional client as defined by the FCA. Persons who do not have professional experience in matters relating to investments should not rely on it and any other person should not act on such information.

Investors should note that there is no right to cancel an agreement to purchase shares under the Rules of the Financial Conduct Authority and that the normal protections provided by the UK regulatory system do not apply and compensation under the Financial Services Compensation Scheme is not available.