

### Monthly Factsheet, December 2017

#### **Key Fund Characteristics**

Monthly NAV total return	0.73%	Ticker	SSIF:LN
NAV per ordinary share	98.45p	ISIN	GB00BYMK5S87
Mid-price*	93.75p	Domicile	UK
Premium / discount	-4.77%	Listing	LSE SFS
Dividend frequency	Monthly	Ordinary shares in issue	52,660,350
Dividend yield*	6.74%	Market capitalisation	£49,369,078
Weighted average portfolio gross yield	8.19%	NAV	£51,892,820
Gearing	None	Number of direct loans	121
Currency hedged to GBP	100%	Weighted average maturity	3.74 years
		All data as at 31/12/17 *Source Bloomberg	

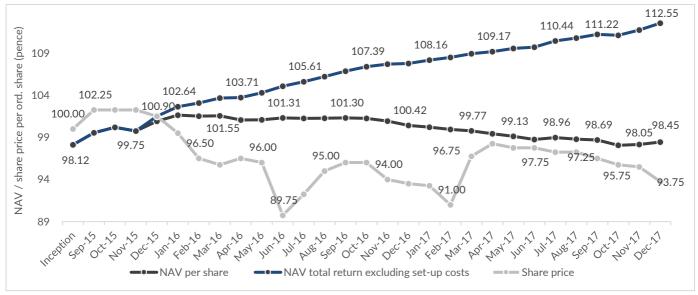
#### **Investment Objective**

SQN Secured Income Fund Plc is a UK investment trust with the investment objective of providing shareholders with attractive risk adjusted returns. The Company will invest in a range of secured loan assets mainly through wholesale secured lending opportunities, secured trade, and receivable finance and other collateralised lending opportunities.

#### Performance and Dividend History

	Jan	Feb	Mar	Apr	May	Jun	Jul	Aug	Sep	Oct	Nov	Dec	Inception to date
2015									1.46%	0.64%	-0.43%	1.75%	14.71%
2016	1.12%	0.42%	0.57%	0.05%	0.55%	0.74%	0.52%	0.57%	0.60%	0.51%	0.27%	0.09%	
2017	0.36%	0.31%	0.40%	0.23%	0.35%	0.13%	0.68%	0.31%	0.39%	-0.10%	0.57%	0.73%	
2015												0.60p	14.12p
2016	0.40p	0.55p	0.55p	0.55p	0.55p	0.55p	0.60p	0.60p	0.60p	0.60p	0.60p	0.60p	
2017	0.60p	0.60p	0.60p	0.60p	0.676p	0.525p	0.525p	0.525p	0.525p	0.525p	0.525p	0.525p	
2015									2.25%	0.00%	0.00%	-0.73%	-6.25%
2016	-1.97%	-3.02%	-0.78%	0.78%	-0.52%	-6.51%	2.79%	2.98%	1.05%	0.00%	-2.08%	-0.53%	
2017	-0.26%	-2.41%	6.32%	1.55%	-0.51%	0.00%	-0.51%	0.00%	-0.77%	-0.78%	-0.26%	-1.83%	_
	2016 2017 2015 2016 2017 2015 2016	2015    2016  1.12%    2017  0.36%    2015  2016    2016  0.40p    2017  0.60p    2015  2016    2016  1.97%	2015    2016  1.12%  0.42%    2017  0.36%  0.31%    2015      2016  0.40p  0.55p    2017  0.60p  0.60p    2015      2016  1.12%     2016  1.40p  0.55p    2017  0.60p     2015      2016  1.97%  -3.02%	2015    2016  1.12%  0.42%  0.57%    2017  0.36%  0.31%  0.40%    2015       2016  0.40p  0.55p  0.55p    2017  0.60p  0.60p  206p    2017  0.60p  0.60p  206p    2015       2016  1.97%  -3.02%  -0.78%	2015	2015  2016  1.12%  0.42%  0.57%  0.05%  0.55%    2017  0.36%  0.31%  0.40%  0.23%  0.35%    2017  0.36%  0.55p  0.55p  0.55p    2016  0.40p  0.55p  0.55p  0.55p    2017  0.60p  0.60p  0.60p  0.676p    2015  2016  -1.97%  -3.02%  -0.78%  0.78%  -0.52%	2015  2016  1.12%  0.42%  0.57%  0.05%  0.55%  0.74%    2017  0.36%  0.31%  0.40%  0.23%  0.35%  0.13%    2017  0.36%  0.55p  0.55p  0.55p  0.55p  0.13%    2015  2016  0.40p  0.55p  0.55p  0.55p  0.55p    2016  0.40p  0.55p  0.55p  0.55p  0.55p  0.52p    2017  0.60p  0.60p  0.60p  0.60p  0.52p  0.52p    2017  0.40p  0.50p  0.50p  0.52p  0.52p  0.52p    2017  0.60p  0.60p  0.60p  0.60p  0.52p  0.52p    2015  2016  -1.97%  -3.02%  -0.78%  0.78%  -0.52%  -6.51%	2015  2016  1.12%  0.42%  0.57%  0.05%  0.55%  0.74%  0.52%    2017  0.36%  0.31%  0.40%  0.23%  0.35%  0.13%  0.66%    2015  2017  0.36%  0.55p  0.55p  0.55p  0.66%    2015  2016  0.40p  0.55p  0.55p  0.55p  0.60p    2016  0.40p  0.55p  0.55p  0.55p  0.52p  0.52p    2017  0.60p  0.60p  0.60p  0.60p  0.52p  0.52p    2017  0.60p  0.60p  0.60p  0.67p  0.52p  0.52p    2017  0.60p  0.60p  0.60p  0.67p  0.52p  0.52p    2017  0.60p  0.60p  0.60p  0.67p  0.52p  0.52p    2015  2016  -1.97%  -3.02%  -0.78%  0.78%  -0.52%  -6.51%  2.79%	2015  2016  1.12%  0.42%  0.57%  0.05%  0.55%  0.74%  0.52%  0.57%    2017  0.36%  0.31%  0.40%  0.23%  0.35%  0.13%  0.66%  0.31%    2015  2016  0.40p  0.55p  0.55p  0.55p  0.60p  0.60p    2016  0.40p  0.55p  0.55p  0.55p  0.55p  0.60p  0.60p    2017  0.60p  0.60p  0.60p  0.676p  0.525p  0.525p  0.525p    2017  0.60p  0.60p  0.60p  0.676p  0.525p  0.525p  0.525p    2017  0.60p  0.60p  0.60p  0.676p  0.525p  0.525p  0.525p    2018  -  -  -  -  -  -  -    2016  -1.97%  -3.02%  -0.78%  0.78%  -0.52%  -6.51%  2.79%  2.98%	2015  1.46%    2016  1.12%  0.42%  0.57%  0.05%  0.74%  0.52%  0.57%  0.60%    2017  0.36%  0.31%  0.40%  0.23%  0.35%  0.13%  0.66%  0.31%  0.39%    2015        0.60p  0.60p  0.39%    2015         0.55p  0.55p  0.55p  0.60p  0.60p  0.60p    2016  0.40p  0.55p  0.55p  0.55p  0.55p  0.52p  0.52p <t< td=""><td>2015  1.46%  0.64%    2016  1.12%  0.42%  0.57%  0.05%  0.74%  0.52%  0.57%  0.60%  0.51%    2017  0.36%  0.31%  0.40%  0.23%  0.35%  0.13%  0.68%  0.31%  0.39%  -0.10%    2015         0.60P  0.52F  0.5</td><td>2015  1.46%  0.64%  -0.43%    2016  1.12%  0.42%  0.57%  0.05%  0.74%  0.52%  0.57%  0.60%  0.51%  0.27%    2017  0.36%  0.31%  0.40%  0.23%  0.35%  0.13%  0.66%  0.31%  0.39%  -0.10%  0.57%    2015  2016  0.40p  0.55p  0.55p  0.55p  0.60p  0.525p  0.525p  0.525p</td><td>2015  1.46%  0.64%  -0.43%  1.75%    2016  1.12%  0.42%  0.57%  0.05%  0.74%  0.52%  0.57%  0.60%  0.51%  0.27%  0.09%    2017  0.36%  0.31%  0.40%  0.23%  0.35%  0.13%  0.68%  0.31%  0.39%  -0.10%  0.57%  0.60p    2016  0.40p  0.55p  0.55p  0.55p  0.55p  0.60p  0.525p  0.53%</td></t<>	2015  1.46%  0.64%    2016  1.12%  0.42%  0.57%  0.05%  0.74%  0.52%  0.57%  0.60%  0.51%    2017  0.36%  0.31%  0.40%  0.23%  0.35%  0.13%  0.68%  0.31%  0.39%  -0.10%    2015         0.60P  0.52F  0.5	2015  1.46%  0.64%  -0.43%    2016  1.12%  0.42%  0.57%  0.05%  0.74%  0.52%  0.57%  0.60%  0.51%  0.27%    2017  0.36%  0.31%  0.40%  0.23%  0.35%  0.13%  0.66%  0.31%  0.39%  -0.10%  0.57%    2015  2016  0.40p  0.55p  0.55p  0.55p  0.60p  0.525p  0.525p  0.525p	2015  1.46%  0.64%  -0.43%  1.75%    2016  1.12%  0.42%  0.57%  0.05%  0.74%  0.52%  0.57%  0.60%  0.51%  0.27%  0.09%    2017  0.36%  0.31%  0.40%  0.23%  0.35%  0.13%  0.68%  0.31%  0.39%  -0.10%  0.57%  0.60p    2016  0.40p  0.55p  0.55p  0.55p  0.55p  0.60p  0.525p  0.53%

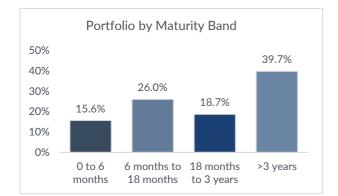
#### NAV vs. Share Price



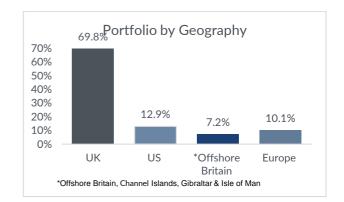
## **Portfolio Analytics**

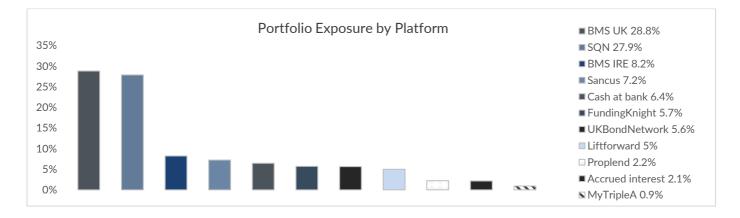
Source: Amberton Asset Management Limited





## Monthly Factsheet, December 2017





## **Top-Ten Loan Exposure**

Asset	Coupon	Maturity	Currency	Geographic region	Weighting
Loan 1	10.00%	Apr 19	GBP	UK	7.70%
Loan 2	12.00%	Sep 20	GBP	UK	7.65%
Loan 3	10.00%	Jun 19	USD	US	4.99%
Loan 4	12.00%	Sep 20	GBP	UK	3.13%
Loan 5	10.00%	Jun 22	GBP	UK	2.45%
Loan 6	10.00%	Jun 20	GBP	UK	1.93%
Loan 7	10.00%	Jan 18	GBP	Offshore Britain	1.91%
Loan 8	9.00%	Mar 19	GBP	UK	1.87%
Loan 9	9.00%	Jun 19	GBP	Offshore Britain	1.87%
Loan 10	10.00%	Aug 20	GBP	UK	1.54%

## For more information, please contact:

Manager: SQN Asset Management Ltd, Melita House, 124 Bridge Road, Chertsey, Surrey, KT16 8LA

Email <u>dkendall@sqncapital.com</u> Web <u>www.sqnsecuredincome.com</u> Phone +44 (0) 1932 575888

Financial Advisor & Broker: Cantor Fitzgerald Europe, One Churchill Place, Canary Wharf, E14 54RB

Sue Inglis Email <u>singlis@cantor.com</u> Phone +44 (0) 20 7894 8229



# Monthly Factsheet, December 2017

#### TERMS AND CONDITIONS

The information contained in this document has been prepared by Amberton Asset Management Limited ("Amberton") on behalf of SQN Asset Management in respect of SQN Secured Income Fund PIc (the "Fund"). It has not been verified and is subject to material revision and further amendment without notice.

This document has not been approved by an authorised person in accordance with section 21 of the Financial Services and Markets Act 2000. As such this document is being made available only to and is directed at: (a) persons outside the United Kingdom; (b) persons having professional experience in matters relating to investments falling within Article 19(5) of the Financial Services and Markets Act 2000 (Financial Promotion) Order 2005 (the "Order"); or (c) high net worth bodies corporate, unincorporated associations and partnerships and trustees of high value trusts as described in Article 49(2) (A) to (C) of the Order, and other persons to whom it may otherwise lawfully be communicated (all such persons together being referred to as "relevant persons"). Any failure to comply with these restrictions constitutes a violation of the laws of the United Kingdom. The distribution of this document in or to persons subject to other jurisdictions may be restricted by law and persons into whose possession this document jurisdiction. This document and observe, any such restrictions. Any failure to comply with these restrictions may constitute a violation of the laws of the relevant jurisdiction. This document and its contents are confidential and are being supplied to you solely for your information and may not be reproduced, redistributed or passed on, directly or indirectly, to any other person or published in whole or in part, for any purpose.

This document does not constitute or form any part of, and should not be construed as, an offer or invitation or other solicitation or recommendation to purchase or subscribe for any securities. Prospective investors should only subscribe for shares in the Fund on the basis of information contained in any prospectus to be published by the Fund in due course in connection with the admission of the Fund's shares to the Official List and to trading on the London Stock Exchange. No reliance may be placed for any purpose whatsoever on the information, representations or opinions contained in this document, and no liability is accepted for any such information, representations or opinions. This document does not constitute either advice or a recommendation regarding any securities. Any person who is in any doubt about the subject matter of this document should consult a duly authorised person.

None of the Fund, SQN, Cantor Fitzgerald Europe ("Cantor Fitzgerald") or any other person makes any guarantee, representation or warranty, express or implied as to the accuracy, completeness or fairness of the information and opinions contained in this document, and none of the Fund, Amberton, Cantor Fitzgerald or any other person accepts any responsibility or liability whatsoever for any loss howsoever arising from any use of this document or its contents or otherwise arising in connection therewith.

In preparing this document, Amberton has relied upon and assumed, without independent verification, the accuracy and completeness of all information available from public sources or which was otherwise reviewed by Amberton. The information presented in this document may be based upon the subjective views of Amberton or upon third party sources subjectively selected by Amberton. Amberton believes that such third party sources are reliable, however no assurances can be made in this regard.

This document includes forward-looking statements. These forward-looking statements include all matters that are not historical facts, statements regarding the Fund's intentions, beliefs or current expectations concerning, among other things, the Fund's results of operations, financial condition, liquidity, prospects, growth, strategies, and the sectors in which the Fund intends to operate. By their nature, forward-looking statements involve risks and uncertainties. You are cautioned that forward looking statements are not guarantees of future performance and that the Fund's results of operations, financial condition and the development of the sectors in which the Fund intends to operate may differ materially from those made in or suggested by the forward-looking statements contained in this document. No representation, express or implied, is made that any changes to the information herein will be provided to you.

Neither this document nor its contents may be distributed, published or reproduced, in whole or in part, by you or any other person for any purpose. In particular, neither this presentation nor any copy of it may be: (i) taken or transmitted into the United States of America; (ii) distributed, directly or indirectly, in the United States of America or to any US person (within the meaning of regulations made under the Securities Act 1933, as amended); (iii) taken or transmitted into or distributed in any member state of the European Economic Area (other than the United Kingdom), Canada, Australia, the Republic of Ireland or the Republic of South Africa or to any resident thereof; or (iv) taken or transmitted into or distributed in Japan or to any resident thereof. Any failure to comply with these restrictions may constitute a violation of the securities laws or the laws of any such jurisdiction. The distribution of this document in other jurisdictions may be restricted by law and the persons into whose possession this document comes should inform themselves about, and observe, any such restrictions.

By accepting this document or by attending any presentation to which this document relates you will be taken to have represented, warranted and undertaken that: (i) you are a relevant person; (ii) you have read and agree to comply with the contents of this notice; and (iii) you will treat and safeguard as strictly private and confidential all the information contained herein and take all reasonable steps to preserve such confidentiality.