GLI Finance Limited

Supplementary Document to the audited Interim Results for the six month period ended 30 June 2015

Figure 1

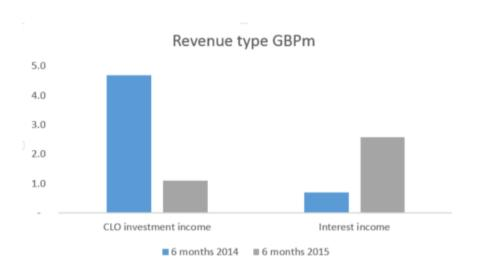


Figure 2




Figure 3

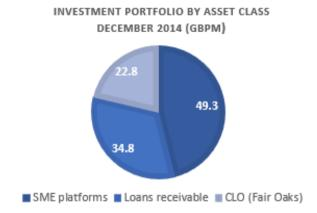


Figure 4

INVESTMENT PORTFOLIO BY GEOGRAPHIC

SPLIT JUNE 2015

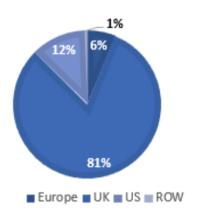


Figure 5



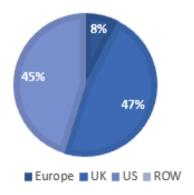


Figure 6

Number of new loans made by SME platforms

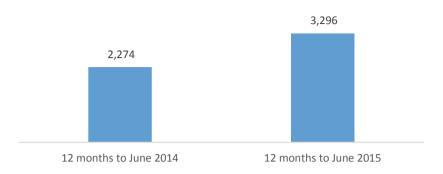


Figure 7

Average value of new loans made by SME platforms (GBP)

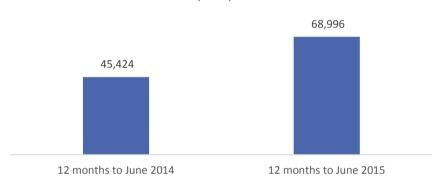


Figure 8

Value of new loans made by SME platforms (GBPm)

