NB Distressed Debt Investment Fund Limited – Extended Life Shares ("NBDX")

NBDX FUND OBJECTIVE

NB Distressed Debt Investment Fund Limited's ("NBDDIF") primary objective is to provide investors with attractive risk-adjusted returns through long-biased, opportunistic stressed, distressed and special situation credit-related investments while seeking to limit downside

NBDDIF's holdings are diversified across distressed, stressed and special situations investments, with a focus on senior debt backed by hard assets. The portfolio is managed by the Distressed Debt team at Neuberger Berman, which sits within what we believe is one of the largest and most experienced non-investment grade credit teams in the industry.

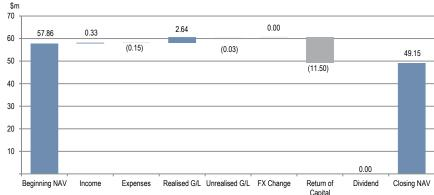
On 31 March 2015, the investment period of the Extended Life Share Class ("NBDX") expired and the assets of NBDDIF attributable to the Extended Life Shares were placed into the harvest period. There were no share buybacks during the quarter — inception to date, distributions stand at \$323.1 million or 90% of original capital (income by way of dividend, capital by way of redemption and share buybacks), since the realisation phase for this share class began.

The Extended Life Share Class is one of three classes of shares in NBDDIF. The others are the Ordinary Share Class and the New Global Share Class. The Ordinary Share Class was subject to an investment period which ended on 10 June 2013 and the New Global Share Class was subject to an investment period which ended on 31 March 2017. Separate factsheets are produced for those share classes.

FUND FACTS¹

NAV Per Share: \$1 0267 \$0.5600 Share Price: Share Price Discount to NAV -45.45% \$26.8m Market Cap. Total NAV \$49.2m No. of issuers 9 April 2013 Launch Date: Base Currency: USD NAV Frequency: Daily Domicile: Guernsev Year End: 31 December Management Fee: NBDX:LN Bloomberg Ticker: GG00BMY71631 ISIN: Website www.nbddif.com Fund Type: Closed-ended Investment Company

NAV BRIDGE: 31 MARCH - 30 JUNE 2023



Source: Neuberger Berman

Beginning NAV and Closing NAV are based on published NAVs for NBDX and not on a per share basis. Realised and Unrealised gain/loss include intraquarter adjustments that have no effect on YTD NAV.

FX Changes due to share class's exposure to foreign currencies. As detailed in its prospectus, the share class may, but is not required to, engage in currency hedging in connection with investments in assets not denominated in US dollars (the currency in which shares are denominated).

In connection with interestinents in assets for denrininated in 'OS bolian's (the curiety, in which shades are benchmately).

Return of Capital includes distributions and buy backs.

Figures presented are based on quarter-end published financial information and financial information provided by U.S. Bank Global Fund Services (Guernsey) Limited.

'U.S. Bank Global Fund Services (Ireland) Limited, as administrator to NBDDIF (the "Administrator"). This NAV bridge has not been audited and figures are subject to change.

MANAGER COMMENTARY

Public markets continue to be volatile as investors monitor multiple themes that could impact global growth. Dominant themes include tightening fiscal and monetary conditions, persistently higher inflation, supply chain disruptions, a tight labour market, the ongoing Russian war in Ukraine, and recent bank failures. All could lead to elevated volatility over the next 12 months and beyond. Given these circumstances, the timing and quantum of any financial impact on the portfolio remains difficult to predict. Despite the uncertainty, the investment manager remains committed to realising the investments in an orderly manner and winding down the share class as soon as practicable.

For regulatory reasons, the final 10% of the total return (NAV plus cumulative distributions) in respect of any class of participating shares in NBDDIF will be returned to shareholders with a final compulsory redemption of all the outstanding shares of that class.

While uncertainty in markets remains, we have reviewed the remaining investments to provide guidance on their realisable values. The investment manager uses economic, industry and issuer specific data to estimate the gross realisable value in downside, base case and upside scenarios for each investment in the portfolio. It currently estimates that the range of the aggregated realisable value for the investments in the portfolio is between 86% and 154% of the 31 March 2023 market values of these investments, with a base case of 127%. The decrease in the realisable range relative to last quarter is mainly due to an increase in the value of a packaging investment. Shareholders should, however, note that: (i) the realisable values of the investments are calculated on a gross basis and, in particular, do not reflect any applicable third-party expenses; and (ii) this range of aggregate realisable values is an estimate only, with no guarantee that the value actually realised will be within this range. Further details on the risks relating to "forward looking information" are set out at the end of this announcement.

Portfolio Update

NBDX ended the quarter with a NAV per share of \$1.0267 compared with \$0.9624 at the end of March 2023. NAV increased 7% during the quarter, principally driven by an increase in a containers & packaging investment and a distribution received on a financial intermediaries investment. At quarter-end, 82% of NBDX's NAV was invested in distressed assets (including net cash held in subsidiaries), with 18% held in cash and U.S. Treasury securities.

The remaining portfolio consists of 8 issuers across 6 sectors, including surface transport, financial intermediaries, containers & packaging, and oil & gas. There were 2 exits during the quarter. As of 30 June 2023, the ratio of distributions, both income and capital, to original capital, is 90%. Including the current NAV, the figure rises to 104%.

Notable Events²

There were two notable events during the quarter:

- In May 2023, a containers & packaging investment received additional capital from its sponsor, raising liquidity for the company and establishing a higher valuation.
- In June 2023, a financial intermediary investment made a distribution to its surplus note holders of approximately \$33.4 million, of which NBDX received \$4.3mm.

Data as at 30 June 2023. Past performance is not indicative of future returns. All comments unless otherwise stated relate to NBDX.

(continues)

1. Source: Bloomberg, except where otherwise stated
2. Notable corporate events may or may not result in an increase or decrease in the value of an NBDX investment or a change in NBDX's NAV per share. Please note that an investment may experience a change in value (positive or negative) during the quarter whether or not it was subject to a notable corporate event. Not all events involving existing investments are disclosed. In addition, certain corporate events may not have been disclosed due to confidentiality obligations.

NB Distressed Debt Investment Fund Limited – Extended Life Shares ("NBDX")

FUND MANAGERS

Michael Holmberg

32 years' investment experience

Brendan McDermott

15 years' investment experience

Ravi Soni

14 years' investment experience

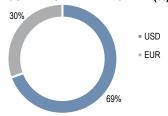
Directors:

John Hallam (Chairman) Michael Holmberg Christopher Legge Stephen Vakil

COUNTRY BREAKDOWN^{4,5} (%)



CURRENCY BREAKDOWN^{4,5} (%)



INVESTMENT TYPE5 (%)



SECTOR BREAKDOWN4 (%)

Surface Transport	29%
Containers and Packaging	16%
Oil & Gas	16%
Commercial Mortgage	10%
Financial Intermediaries	8%
Auto Components	4%
Net Cash and cash equivalents, U.S.	18%
Treasury securities and FX	

- 3. Industry categorisations determined by Neuberger Berman. Total Return determined by the Administrator and includes realised and unrealised gains and losses, expenses. FX gains and losses, and all income on investments according to US GAAP accounting. References in this factsheet to the market value of specific fund investments refers to the value determined in accordance with NBDX's valuation policy, which may include fair valued investments where third party prices are not available are sent accordance to exceed the office.
- not available or are not considered accurate

 4. Categorisations determined by Neuberger Berman and percentages determined by the Administrator, based on market value as of 30 June 2023
- Includes cash and accruals.

Portfolio Update (continued)

Significant Value Change (+/- \$490,000)3

INDUSTRY	INSTRUMENT	2Q23 TOTAL RETURN (\$ in millions)	MARKET VALUE (\$ in millions)	QUARTERLY PRICE CHANGE	COMMENT
Containers & Packaging	Private Equity	1.4	6.9	24.8%	Sponsor equity injection
Financial Intermediaries	Private Note	1.3	3.9	N/A	Price decrease offset by cash distribution

Exits

There were two exits during the quarter. Inception to date there have been 71 exits with a total return of \$70.9, weighted average IRR of 5% and weighted average ROR of 12%.

Exit 70 New Mexico Tribal Gaming

NBDX invested \$7.8mm in the 11% Secured Notes issued by a Native American Tribe which owns a resort & casino near Santa Fe, New Mexico, USA. We received contractual interest payments throughout the holding period until the arrival of new competition in the area in late 2018 depressed profitability. In addition, the start of the COVID-19 pandemic closed down the asset, further impairing the issuer's ability to pay us interest. Ultimately, a group of ad hoc lenders including NBDX negotiated a restructuring agreement with the Tribe that led to the Notes being redeemed in 2Q 2023. NBDX received total proceeds of \$13.0mm, with IRR of 8.9%, ROR of 67.8%, and a holding period of 101 months.

Exit 71 Connecticut Tribal Gaming

NBDX invested \$14.0mm in a Term Loan A and Term Loan B issued by a Native American Tribe which owns a resort & casino in Connecticut, USA. The asset performed well during the holding period and we received contractual interest & amortisation and excess cash flow payments that reduced our holdings to approximately \$2.1mm at the end of March 2023. NBDX ultimately sold the remaining holdings in the secondary market during 2Q 2023. Total proceeds received were \$20.2 million, with IRR of 8.0%, ROR of 43.7%, and a holding period of 116 months.

Partial Realisations

There were no partial realisations during the quarter. The table below has been updated with current values.

PARTIAL REALISATION	SECTOR	QUARTER REPORTED	CASH INVESTED	CASH RECEIVED TO DATE	CURRENT VALUE OF INVESTMENT	TOTAL RETURN	CURRENT IRR	CURRENT ROR	MONTHS HELD
3	Containers & Packaging	2Q17	\$5.1 million	\$7.2 million	\$1.0 million	\$3.0 million	25%	60%	128
4	Containers & Packaging	2Q17	\$6.6 million	\$17.0 million	\$6.9 million	\$17.0 million	52%	256%	131

Distributions

There was an \$8.15 million distribution during the quarter. In addition, during the quarter the Board approved a further shareholder distribution of \$3.35 million by way of redemption which was paid on 12 July. Inception to date, including the July distribution, a total of \$323.1 million or 90% of original capital has been distributed, via dividends, redemptions and buy-backs.

The investment manager has undertaken a review of all the investments in the light of a changed market. The table below provides a comment on the liquidity and expected realisation for each of the remaining holdings in the portfolio.

HOLDING	INDUSTRY	% NAV	INVESTMENT STATUS		
1	Surface Transport	20%	Awaiting mediation needed to unlock escrowed proceeds to pay claim		
2	Oil & Gas	16%	Expect sales process for assets to be run in 2023		
3	Containers and Packaging	14%	Profitability impacted by inflation; capital markets exit postponed until results regain momentum		
4	Commercial Mortgage	10%	Continue to lease space as we prepare for exit; we target a sale in 2023		
5	Surface Transport	9%	Litigation ongoing, no near-term resolution expected, exploring a secondary market sale		
6	Financial Intermediaries	8%	Seeking balance sheet transaction that will facilitate substantial capital return by 2023		
7	Auto Components	4%	Seeking secondary market buyer, requires healthy capital markets for reasonable value		
8	Containers and Packaging	2%	Profitability impacted by inflation, capital markets exit postponed until results regain momentum		
		82%			



NB Distressed Debt Investment Fund Limited -Extended Life Shares ("NBDX")

Distributions (continued)

For regulatory reasons, the final 10% of total return in respect of any class of participating shares in NBDDIF will be returned to shareholders with the final compulsory redemption of all the outstanding shares of that class.

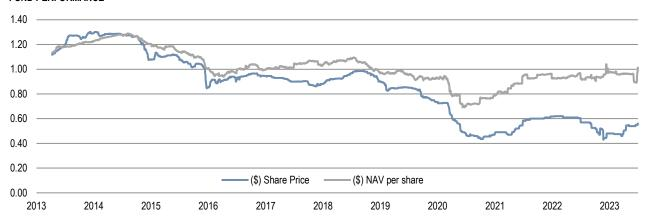
In the harvest period, we continue to focus on restructuring and monetising our investments, balancing timely realisations with maximising proceeds to our shareholders. Changes to timing are expected based on current market conditions and investment developments and will continue to be updated in these factsheets.

Share Buybacks

The buyback programme was intended to narrow the discount during the investment period. At this point of the harvest period, our priority, based on shareholder feedback, is the return of capital. The Board intends to make distributions from investment realisations and not hold back cash for future buyback programmes. Cash will be returned to shareholders through distribution from realisation of investments and not through buybacks.

NBDDIF did not repurchase any shares in NBDX during the quarter. Inception to date, a total of 14,643,634 shares, or 4% of the original NBDX shares at a cost of \$12.1 million, has been repurchased and cancelled.

FUND PERFORMANCE



PORTFOLIO COMPOSITION - TOP 8 HOLDINGS7

Holding	Industry	Current Instrument	Status	Country	% of NAV	Primary Assets
1	Surface Transport	Trade Claim	Defaulted	Brazil	20%	Municipal Claim
2	Oil & Gas	Private Equity	Post-Reorg	US	16%	Ethanol Plant
3	Containers and Packaging	Private Equity	Post-Reorg	Luxembourg	14%	Manufacturing Plant and Equipment
4	Commercial Mortgage	Secured Loan	Defaulted	Netherlands	10%	Commercial Real Estate
5	Surface Transport	Secured Loan	Defaulted	Spain	9%	Concession
6	Financial Intermediaries	Private Notes	Defaulted	US	8%	Cash and Securities
7	Auto Components	Secured Loan	Post-Reorg	France	4%	Manufacturing Plant and Equipment
8	Containers and Packaging	Private Equity	Post-Reorg	Luxembourg	2%	Manufacturing Plant and Equipment
					82%	

Source: Bloomberg
Categorisations determined by Neuberger Berman; percentages determined by Neuberger Berman and the Administrator. Please note that irrespective of the "sector" in which an investment is made, the underlying assets constituting the collateral for the investment comprise real estate assets in a majority of cases. As a result, NBDG's overall exposure to the real estate sector may be more than its actual direct exposure to that sector.



NB Distressed Debt Investment Fund Limited – Extended Life Shares ("NBDX")

This document has been issued by NB Distressed Debt Investment Fund Limited (the "Company"), and should not be taken as an offer, invitation or inducement to engage in any investment activity and is solely for the purpose of providing information about the Company. This document does not constitute or form part of, and should not be construed as, any offer for sale or subscription of, or solicitation of any offer to buy or subscribe for, any share in the Company or securities in any other entity, in any jurisdiction. This product is only suitable for institutional, professional and professionally advised retail investors, private client fund managers and brokers who are capable of evaluating the merits and risks of the product and who plan to stay invested until the end of the recommended holding period and can bear loss of capital. Due to the level of complexity and inherent risk of investment in the debt market, we believe that a professional investor would be able to understand the risks in such security type and the potential impact. An investor with reasonable knowledge of loans and alternative credit would need to be assessed by the advisor or distributor to establish suitability for this product.

Full product details, including Key Information Documents, are available on our website at www.nbddif.com

Due to the inherent risk of investment in the debt market particularly related to alternative credit, it is expected that a qualified investor would be able to understand the risks in such security types and the potential impact of investing in the product. This product is designed to form part of a portfolio of investments.

The Company is a closed-ended investment company incorporated and registered in Guernsey and is governed under the provisions of the Companies (Guernsey) Law, 2008 (as amended), and the Registered Collective Investment Scheme Rules 2008 issued by the Guernsey Financial Services Commission ("GFSC"). It is a non-cellular company limited by shares and has been declared by the GFSC to be a registered closed-ended collective investment scheme. The Company's shares are admitted to trading on the Specialist Fund Segment of the London Stock Exchange's Main Market for listed securities.

Neuberger Berman Europe Limited is authorised and regulated by the Financial Conduct Authority and is registered in England and Wales, at The Zig Zag Building, 70 Victoria Street, London, SW1E 6SQ.

This document is presented solely for information purposes and nothing herein constitutes investment, legal, accounting or tax advice, or a recommendation to buy, sell or hold a security. We do not represent that this information, including any third-party information, is complete and it should not be relied upon as such. Any views or opinions expressed may not reflect those of the Company as a whole. All information is current as of the date of this material and is subject to change without notice. No part of this document may be reproduced in any manner without prior written permission of the Company.

An investment in the Company involves risks, with the potential for above average risk, and is only suitable for people who are in a position to take such risks. No recommendation or advice is being given as to whether any investment or strategy is suitable for a particular investor. Each recipient of this document should make such investigations as it deems necessary to arrive at an independent evaluation of any investment, and should consult its own legal counsel and financial, actuarial, accounting, regulatory and tax advisers to evaluate any such investment. It should not be assumed that any investments in securities, companies, sectors or markets identified and described were or will be profitable. Investment in the Company should not constitute a substantial proportion of an investor's portfolio and may not be appropriate for all investors. Diversification and asset class allocation do not guarantee profit or protect against loss.

Past performance is not a reliable indicator of current or future results. The value of investments may go down as well as up and investors may not get back any of the amount invested. The performance data does not take account of the commissions and costs incurred on the issue and redemption of units.

The value of investments designated in another currency may rise and fall due to exchange rate fluctuations in respect of the relevant currencies. Adverse movements in currency exchange rates can result in a decrease in return and a loss of capital.

Tax treatment depends on the individual circumstances of each investor and may be subject to change, investors are therefore recommended to seek independent tax advice.

This document, and the information contained therein, is not for viewing, release, distribution or publication in or into the United States, Canada, Japan, South Africa or any other jurisdiction where applicable laws prohibit its release, distribution or publication, and will not be made available to any national, resident or citizen of the United States, Canada, Japan or South Africa. The distribution of this document in other jurisdictions may be restricted by law and persons into whose possession this document comes must inform themselves about, and observe, any such restrictions. Any failure to comply with the restrictions may constitute a violation of the federal securities law of the United States and the laws of other jurisdictions.

The Company's shares have not been and will not be registered under the US Securities Act of 1933, as amended (the "Securities Act"), or with any securities regulatory authority of any state or other jurisdiction of the United States. The shares may not be offered, sold, resold, pledged, delivered, distributed or otherwise transferred, directly or indirectly, into or within the United States, or to, or for the account or benefit of, US persons (as defined in Regulation S under the Securities Act). No public offering of the shares is being made in the United States.

The Company has not been and will not be registered under the US Investment Company Act of 1940, as amended (the "Investment Company Act") and, as such, holders of the shares will not be entitled to the benefits of the Investment Company Act. No offer, sale, resale, pledge, delivery, distribution or transfer of the shares may be made except under circumstances that will not result in the Company being required to register as an investment company under the Investment Company Act. In addition, the shares are subject to restrictions on transferability and resale in certain jurisdictions and may not be transferred or resold except as permitted under applicable securities laws and regulations. Any failure to comply with these restrictions may constitute a violation of the securities laws of any such jurisdictions.

The "Neuberger Berman" name and logo are registered service marks of Neuberger Berman Group LLC.

© 2023 Neuberger Berman Group LLC. All rights reserved.