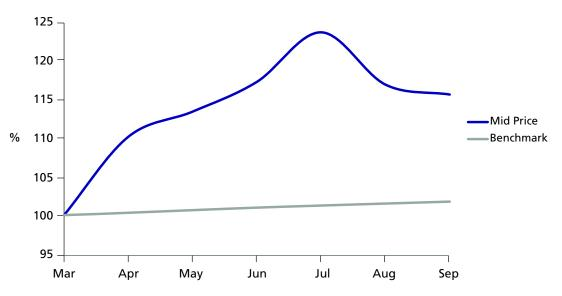
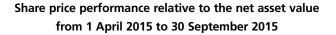
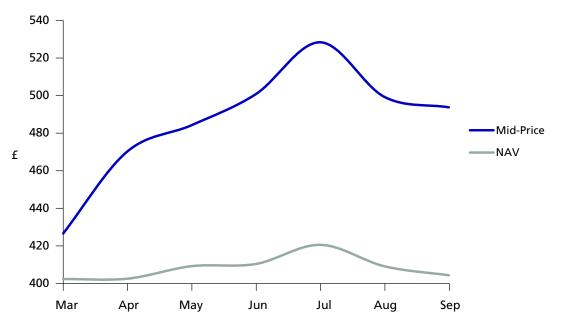
Performance



Share price performance relative to the net asset value and benchmark for the period 1 April 2015 to 30 September 2015 (based on total performance with reinvested dividend)

Figures are rebased to show performance per £100 invested.





The NAV and share price are unadjusted for dividends.

Source: Bloomberg and Lindsell Train Limited